NH Department of Health and Human Services 129 Pleasant Street – Hugh Gallen State Office Park Concord, NH 03301

PRESS RELEASE

FOR MORE INFORMATION

FOR IMMEDIATE RELEASE

State Joint Information Center 603-223-6169 or jic@dos.nh.gov

May 13, 2020

NH DHHS COVID-19 Update – May 13, 2020

Concord, NH – The New Hampshire Department of Health and Human Services (DHHS) has issued the following update on the new coronavirus, COVID-19.

On Wednesday, May 13, 2020, DHHS announced 63 new positive test results for COVID-19. There have now been 3,299 cases of COVID-19 diagnosed in New Hampshire. More than 1,900 COVID-19 tests were reported to DHHS on May 12, the highest one-day total to be reported to date.

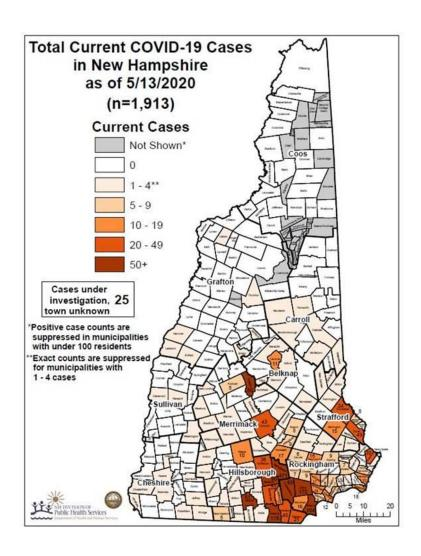
Several cases are still under investigation. Additional information from ongoing investigations will be incorporated into future COVID-19 updates. Of those with complete information, there are seven individuals under the age of 18 and the rest are adults with 56% being female and 44% being male. The new cases reside in Hillsborough County other than Manchester and Nashua (15), Rockingham (11), Merrimack (6), Strafford (2), Cheshire (1), and Grafton (1) counties, and in the cities of Manchester (17) and Nashua (9). The county of residence is being determined for one new case.

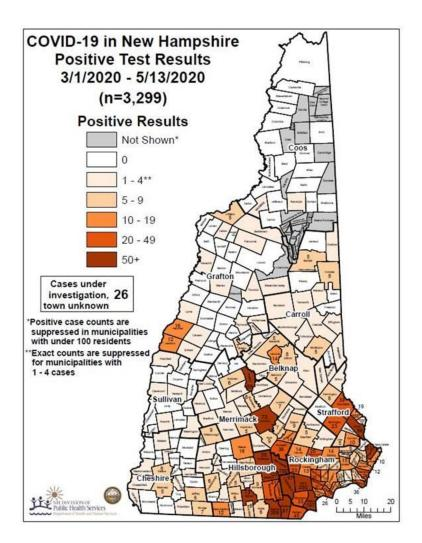
Seven new hospitalized case was identified for a total of 326 (10%) of 3,299 cases. Three of the new cases have no identified risk factors. Community-based transmission continues to occur in the State and has been identified in all counties. Most of the remaining cases have either had travel to domestic or international locations or have had close contact with a person with a confirmed COVID-19 diagnosis.

DHHS has also announced 8 additional deaths related to COVID-19. We offer our sympathies to the family and friends.

- 4 female residents of Hillsborough County, 60 years of age and older
- 1 male resident of Hillsborough County, 60 years of age and older
- 1 female resident of Rockingham County, 60 years of age and older
- 1 male resident of Rockingham County, 60 years of age and older
- 1 female resident of Merrimack County, 60 years of age and older

Current Situation in New Hampshire





New Hampshire 2019 Novel Coronavirus (COVID-19) Summary Report (data updated May 13, 2020, 9:00 AM)

NH Persons with COVID-19 ₁	3,299
Recovered	1,236 (37%)
Deaths Attributed to COVID-19	150 (4.5%)
Total Current COVID-19 Cases	1,913
Persons Who Have Been Hospitalized for COVID- 19	326 (10%)
Current Hospitalizations ₂	126
Persons Tested Negative at Selected Laboratories ₃	35,876
Persons with Specimens Submitted to NH PHL	13,984
Persons with Test Pending at NH PHL₁	735
Persons Being Monitored in NH (approximate point in time)	3,375

County	Cases
Belknap	47
Carroll	37
Cheshire	45
Coos	2
Grafton	58
Hillsborough - Other	533
Hillsborough -	750
Manchester	
Hillsborough - Nashua	309
Merrimack	256
Rockingham	1021
Strafford	201
Sullivan	14
County TBD	26
Grand Total	3299

 $_{\mbox{\tiny I}}\mbox{Includes}$ specimens presumptive-positive at any laboratory and those confirmed by CDC confirmatory testing.

 $_{\text{2}}$ Number of patients currently hospitalized with COVID-19 as reported by hospitals.

³Includes specimens tested at the NH Public Health Laboratories (PHL), LabCorp, Quest, Dartmouth-Hitchcock Medical Center, and those sent to CDC prior to NH PHL testing capacity.

NH Department of Health and Human Services New Hampshire Institutions Associated with COVID-19 Outbreak (as of 5/13/2020)

			Under	
Facility / Organization	Residents	Staff	Investigation	Deaths
Aurora Assisted Living Derry	21	12	0	8
Bedford Falls	23	8	2	4
Bellamy Fields Dover	35	12	0	10
Birch Hill	12	13	0	4
Clipper Harbor Genesis Portsmouth	0	2	4	0
Community Resources for Justice	16	4	0	0
Transitional Housing Manchester	10		Ŭ	_
Crestwood Center Milford	40	15	0	8
Easterseals - Manchester	45	69	3	0
Hackett Hill Genesis Manchester	54	13	2	4
Hanover Hill Manchester	79	54	0	23
Hillsborough County Nursing Home	28	1	1	0
Mountain Ridge Genesis Franklin	45	14	3	7
Pleasant Valley Derry	86	23	0	18
Ridgewood Genesis Bedford	39	8	2	0
Salemhaven	24	7	2	6
Salem Woods	23	13	0	10

⁴Includes specimens received and awaiting testing at NH PHL. Does not include tests pending at commercial laboratories.

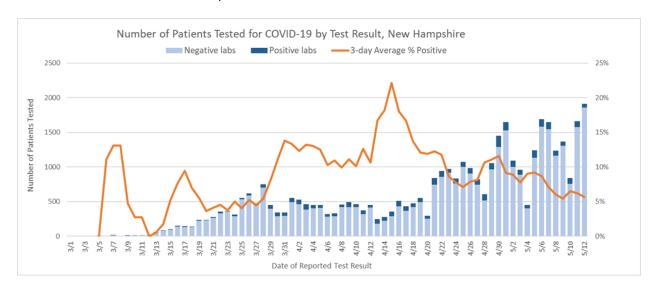
Number of Specimens Tested by Date of Report to NH DHHS

Testing Laboratory	5/6	5/7	5/8	5/9	5/10	5/11	5/12	Daily Average
NH Public Health Laboratories	419	471	253	415	263	245	308	339
LabCorp	423	466	224	435	n/a**	660	130	390
Quest Diagnostics	567	452	465	293	274	650	1334	576
Dartmouth-Hitchcock Medical Center	142	144	142	131	208	31	98	128
Other NH Hospital Laboratory	111	74	109	64	86	49	n/a**	82
Other Laboratory*	26	43	41	31	7	23	42	30
Total	1688	1650	1234	1369	838	1658	1912	1478

^{*} Includes out-of-state public health laboratories, out-of-state hospital laboratories, and other commercial laboratories not

already listed in the table.

^{**} Not available at the time of this report.



NH DHHS Daily Update on COVID-19 Archive

For more information, please visit the DHHS COVID-19 webpage at https://www.nh.gov/covid19.