NH Department of Health and Human Services 129 Pleasant Street – Hugh Gallen State Office Park Concord, NH 03301

PRESS RELEASE FOR IMMEDIATE RELEASE May 10, 2020

FOR MORE INFORMATION

State Joint Information Center 603-223-6169 or jic@dos.nh.gov

NH DHHS COVID-19 Update – May 10, 2020

Concord, NH – The New Hampshire Department of Health and Human Services (DHHS) has issued the following update on the new coronavirus, COVID-19.

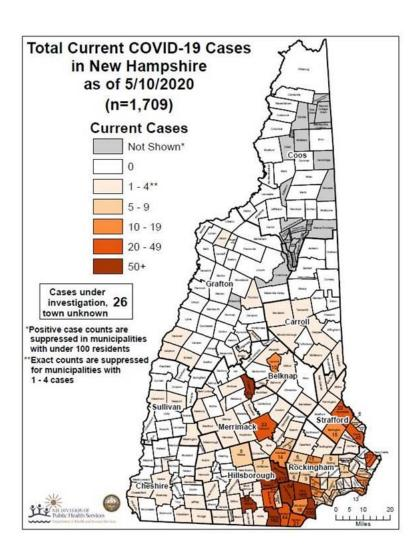
On Sunday, May 10, 2020, DHHS announced 61 new positive test results for COVID-19. There have now been 3,071 cases of COVID-19 diagnosed in New Hampshire. Several cases are still under investigation. Additional information from ongoing investigations will be incorporated into future COVID-19 updates. Of those with complete information, there are five individuals under the age of 18 and the rest are adults with 62% being female and 38% being male. The new cases reside in Rockingham (13), Hillsborough County other than Manchester and Nashua (12), Strafford (7), Merrimack (3), Belknap (2), Carroll (1), and Grafton (1) counties, and in the cities of Manchester (14) and Nashua (6). The county of residence is being determined for two new cases.

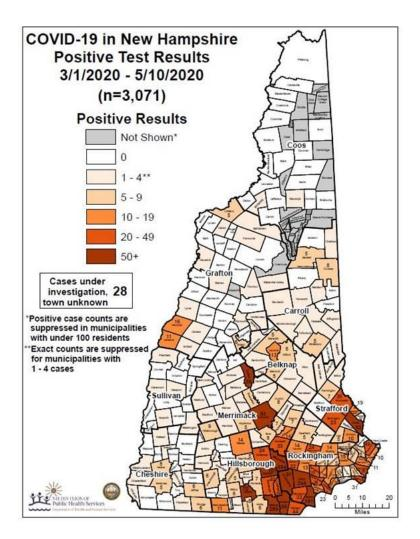
Two new hospitalized case was identified for a total of 315 (10%) of 3,071 cases. One of the new cases have no identified risk factors. Community-based transmission continues to occur in the State and has been identified in all counties. Most of the remaining cases have either had travel to domestic or international locations or have had close contact with a person with a confirmed COVID-19 diagnosis.

DHHS has also announced 2 additional deaths related to COVID-19. We offer our sympathies to the family and friends.

- 1 male resident of Hillsborough County, 60 years of age and older
- 1 male resident of Merrimack County, 60 years of age and older

Current Situation in New Hampshire





New Hampshire 2019 Novel Coronavirus (COVID-19) Summary Report (data updated May 10, 2020, 9:00 AM)

| NH Persons with COVID-191 | 3,071 |
|---|----------------|
| Recovered | 1,229 (40%) |
| Deaths Attributed to COVID-19 | 133 (4%) |
| Total Current COVID-19 Cases | 1,709 |
| Persons Who Have Been Hospitalized for COVID-19 | 315 (10%) |
| Current Hospitalizations ₂ | 113 |
| Persons Tested Negative at Selected Laboratories ₃ | 31,723 |
| Persons with Specimens Submitted to NH PHL | 12,688 |
| Persons with Test Pending at NH PHL₁ | 261 |
| Persons Being Monitored in NH (approximate point in time) | 3,150 |

| County | Cases |
|-----------------------|-------|
| Belknap | 46 |
| Carroll | 37 |
| Cheshire | 43 |
| Coos | 2 |
| Grafton | 56 |
| Hillsborough - Other | 465 |
| Hillsborough - | 684 |
| Manchester | |
| Hillsborough - Nashua | 289 |
| Merrimack | 237 |
| Rockingham | 978 |
| Strafford | 192 |
| Sullivan | 14 |
| County TBD | 28 |
| Grand Total | 3071 |

 $_1$ Includes specimens presumptive-positive at any laboratory and those confirmed by CDC confirmatory testing. $_2$ Number of patients currently hospitalized with COVID-19 as reported by hospitals.

Includes specimens tested at the NH Public Health Laboratories (PHL), LabCorp, Quest, Dartmouth-Hitchcock Medical Center, and those sent to CDC prior to NH PHL testing capacity.

Includes specimens received and awaiting testing at NH PHL. Does not include tests pending at commercial laboratories

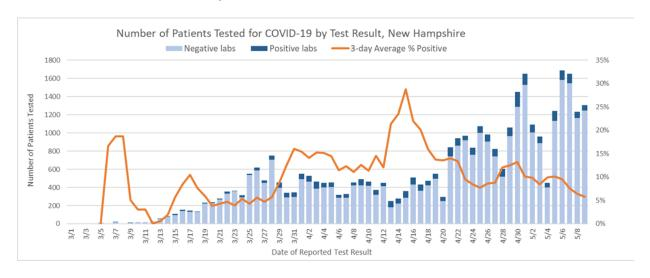
Number of Specimens Tested by Date of Report to NH DHHS

| Testing Laboratory | 5/3 | 5/4 | 5/5 | 5/6 | 5/7 | 5/8 | 5/9 | Daily Average |
|---------------------------------------|-----|-----|------|------|------|------|-------|------------------|
| NH Public Health Laboratories | 276 | 105 | 279 | 419 | 471 | 253 | 415 | 317 |
| LabCorp | 270 | 59 | 558 | 423 | 466 | 224 | 435 | 348 |
| Quest Diagnostics | 211 | 99 | 228 | 567 | 452 | 465 | 293 | 331 |
| Dartmouth-Hitchcock Medical Center | 123 | 25 | 22 | 142 | 144 | 142 | 131 | 104 |
| Other NH Hospital Laboratory | 56 | 132 | 122 | 111 | 74 | 109 | n/a** | 101 |
| Other Laboratory* | 26 | 32 | 31 | 26 | 43 | 41 | 31 | 33 |
| Total | 962 | 452 | 1240 | 1688 | 1650 | 1234 | 1305 | 1219 |

^{*} Includes out-of-state public health laboratories, out-of-state hospital laboratories, and other commercial laboratories not

already listed in the table.

^{**} Not available at the time of this report.



NH DHHS Daily Update on COVID-19 Archive

For more information, please visit the DHHS COVID-19 webpage at https://www.nh.gov/covid19.